CSSE 220

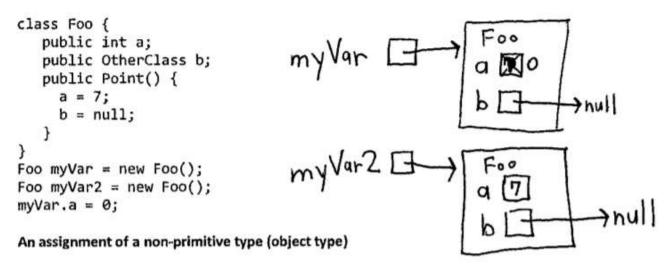
Linked List Implementation and Project Preparation

Quiz

- Get into pairs
- Look at/run the code in LinkedList.java main
- Draw a box-and-pointer diagram of what's happening in the main code.
- To figure it out, you'll have to look at the LinkedList constructor and addAtBeginning.
- If you've forgotten how to do box-and-pointer diagrams, checkout the handout on Day 5 of the schedule

A new for a class

A new for a class creates a new instance of a class. You should make a new rectangle for that class, label it with that class's name, and fill in all the fields for the class (according to the constructor of the class). Note that fields follow all the same rules as normal variables. Make the variable being assigned point to that array. Note that without a "new", no new instances of a class (rectangles) can be created.



If you see an assignment of a non-primitive type, that copies the reference (i.e. that makes the variables point to the same object). So the arrow of the assigned object points to whatever the original object pointed to.

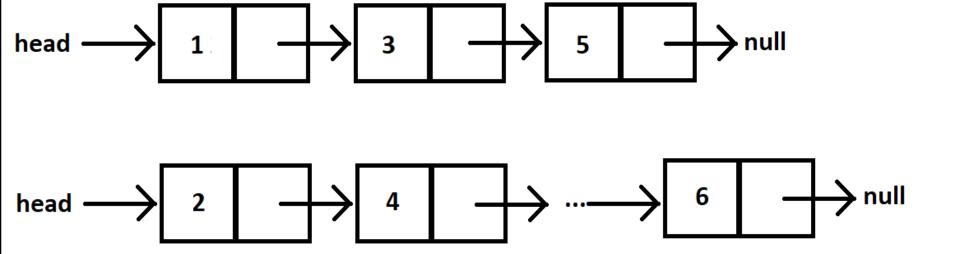
Solve the Other Problems in LinkedListSimple

- Look at toString to get an idea of how to do size, then go from there
- They are in approximate difficulty order
- Get help if you get stuck!

 Hold on to your quiz today, we will finish it next class period.

Shorthand Notation

- Using pictures will be extremely helpful
- Can use System.out.println(this) to see what the current list looks like (does it match diagram?)



```
LinkedList list = .....
int[]
      nums = .....
for (int i=0; i< nums.length; ++) { //Another Day!
       //do stuff with
       //arbitrary element nums[i]
}
Equivalent in while loop
int i=0;
                                      Node current = this.head;
                                      while ( ? ) {
while ( ? ) {
       //do stuff with
                                             //do stuff with
       //arbitrary element nums[i]
                                             //arbitrary element
```

```
LinkedList list = .....
int[]
       nums = .....
for (int i=0; i< nums.length; ++) { //Another Day!
       //do stuff with
       //arbitrary element nums[i]
}
Equivalent in while loop
int i=0;
                                      Node current = this.head;
                                      while ( ? ) {
while ( i < nums.length ) {</pre>
       //do stuff with
                                              //do stuff with
       //arbitrary element nums[i]
                                              //arbitrary element
```

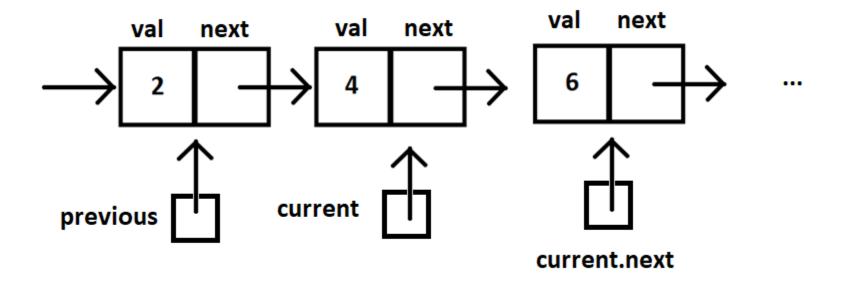
```
LinkedList list = .....
int[]
       nums = .....
for (int i=0; i< nums.length; ++) { //Another Day!
       //do stuff with
       //arbitrary element nums[i]
}
Equivalent in while loop
int i=0;
                                      Node current = this.head;
                                      while ( ? ) {
while ( i < nums.length ) {</pre>
                                              //do stuff with
       //do stuff with
       //arbitrary element nums[i]
                                              //arbitrary element
                                              current = current.next;
```

```
LinkedList list = .....
int[]
       nums = .....
for (int i=0; i< nums.length; ++) { //Another Day!
       //do stuff with
       //arbitrary element nums[i]
}
Equivalent in while loop
int i=0;
                                      Node current = this.head;
while ( i < nums.length ) {</pre>
                                      while ( current != null ) {
       //do stuff with
                                              //do stuff with
       //arbitrary element nums[i]
                                              //arbitrary element
                                              current = current.next;
```

Solve the Other Problems in LinkedListSimple

- Look at toString to get an idea of how to do size, then go from there
- They are in approximate difficulty order
- Get help if you get stuck!
 - size()
 - add...
 - remove...

Shorthand Notation



Homework

- SinglyLinkedList
 - Requires you to implement a SinglyLinkedList
 - Additional algorithm questions which make use of the SinglyLinkedList
 - Will give time in next class to work on it

Software Engineering Techniques

- Pair programming
 - Project can be coordinated well with this
- Version Control
 - How to avoid merge conflicts in SVN

What Is Pair Programming?

- Two programmers work side-by-side at a computer, continuously collaborating on the same design, algorithm, code, and/or test
- Enable the pair to produce higher quality code than that produced by the sum of their individual efforts



Pair Programming

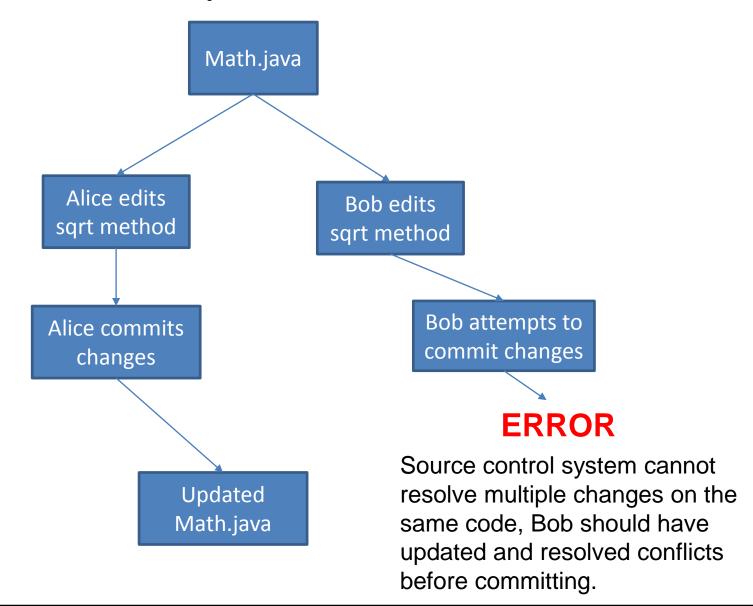
- Working in pairs on a single computer
 - The driver, uses the keyboard, talks/thinks out-loud
 - The navigator, watches, thinks, comments, and takes notes
 - Person who really understands should start by navigating ©
- For hard (or new) problems, this technique
 - Reduces number of errors
 - Saves time in the long run

Pair programming video

 https://www.youtube.com/watch?v=rG U12u qRhE

SOFTWARE VERSIONS

When Two+ People Edit the Same Code



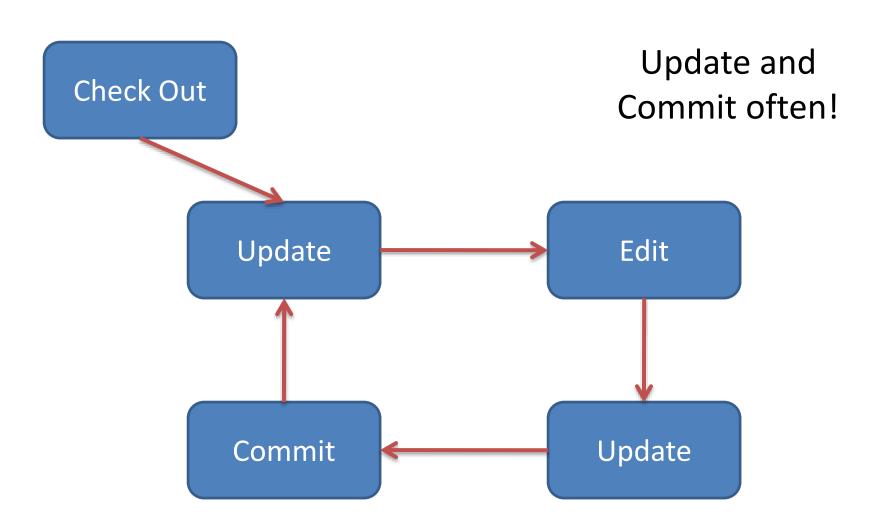
Team Version Control

- Version control tracks multiple versions
 - Enables old versions to be recovered
 - Allows multiple versions to exist simultaneously

Always:

- Update before working
- Update again before committing
- Commit often and with good messages
- Communicate with teammates so you don't edit the same code simultaneously
 - Pair programming ameliorates this issue ©

Team Version Control



What if I get a conflict on update?

- If you did an update and now have File.java, File.java.mine, File.java.rN, and File.java.rM (where N and M are integers):
 - YOU HAVE A CONFLICT!
- Eclipse provides tools for resolving conflicts
- Follow the steps in this link to resolve a conflict:
 - http://www.rose hulman.edu/class/csse/csse221/current/Resources/ResolvingSubversionConflicts.htm

TEAM PROJECT WORK TIME

- Move into your groups if not already
- Review comments from Milestone 0 feedback
- Be prepared to ask question of the grader
- You will have ~5 minutes, so use it well

WEDNESDAYS MATERIAL

CSSE 220

DATA STRUCTURES + BIG-O NOTATION

Understanding the engineering trade-offs when storing data

Checkout LinkedListSimple project from SVN

Checkout SinglyLinkedList homework from SVN

Data Structures

Efficient ways to store data based on how we'll use it

The main theme for the rest of the course

- So far we've seen ArrayLists
 - Fast addition to end of list
 - Fast access to any existing position
 - Slow inserts to and deletes from middle of list

Big-O Notation

- Describes the limiting behavior
 - How slow it can possibly run?
 - Describes the worst case
- Used for Classifying Algorithm Efficiency
- "O" for "Order"
 - $-O(n) \rightarrow said as "Order n"$
 - $O(n^2) \rightarrow said as "Order n-squared"$

Big-O Notation (continued)

- Don't Care About Constants
 - $O(2n + 7) \rightarrow O(n)$
- Don't Care About Smaller Powers
 - $O(6n^2 + 7n) \rightarrow O(n^2)$
 - Algorithm grows asymptotically no faster than n^2
- If constant value, we say $O(1) \rightarrow$ "Order 1"
 - $-0(48) \rightarrow 0(1)$

ArrayList Performance (Revisited)

- Fast addition to end of list:
 - Fast access to any existing position O(1) (like array)
 - Keep extra capacity for list growth
 - Fast access includes items in capacity not yet filled O(1)
 - Capacity management is best left for CSSE230
- Slow inserts to and deletes from middle of list
 - Can get to insert/delete location quickly
 - For insert, shift all items right to accommodate -O(n)
 - For delete, shift all items left to fill gap O(n)

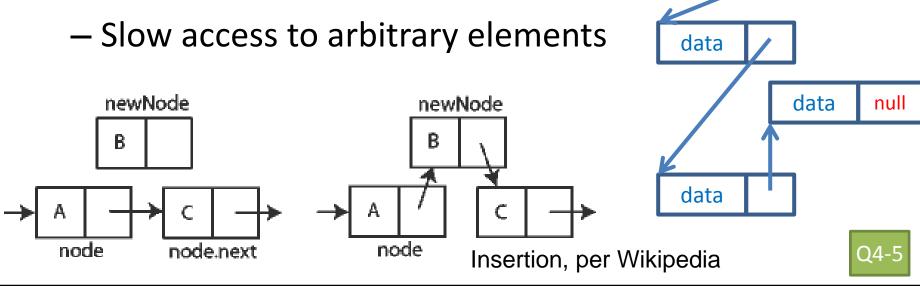
Another List Data Structure

What if we have to add/remove data from a list frequently?

LinkedLists support this:

Fast insertion and removal of elements

Once we know where they go



data

LinkedList<E> Methods

- void addFirst(E element)
- void addLast(E element)
- E getFirst()
- E getLast()
- E removeFirst()
- E removeLast()

Complete Quiz

Turn in quiz today

Homework

- SinglyLinkedList
 - Requires you to implement a SinglyLinkedList
 - Additional algorithm questions which make use of the SinglyLinkedList
 - Will give you remaining class time to work on it
 - If you complete it, work on the project!